




# NESSA NAVA

## **GAZ BETON**PRECISION WALL BLOCKS





#### **PRECISION WALL BLOCKS**




NESSA NAVA AAC Blocks are used as internal and external filing wall material in structures such as reinforced concrete, steel, wood and prefabricated systems, and carrier external and internal wall material in masonry works.

PRODUCT DIMENSIONS (mm)		
75   85   100   125   135   150   175   200   250   300   325   350   375   400		
250		
600		
G2/350 - G2/400 - G3/500		

Please ask for Quality Certificates & User Manuals!

#### **PROFILE WALL BLOCK**



NESSA NAVA AAC Blocks are used as internal and external filing wall material in structures such as reinforced concrete, steel, wood and prefabricated systems, and carrier external and internal wall material in masonry works.

	PRODUCT DIMENSIONS (mm)
WALL THICKNESSES	100   125   150   190   200   250   300
HEIGHT	250
LENGTH	600
PRODUCT CLASSES	G2/350 - G2/400

Please ask for Quality Certificates & User Manuals!

#### **INFILL BLOCKS**

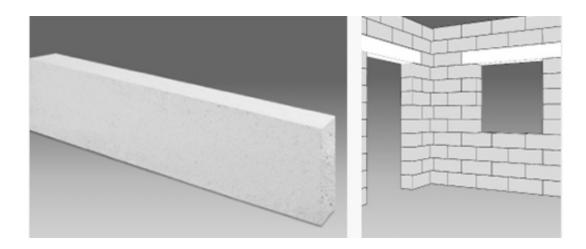


NESSA NAVA Infill Blocks are also used as a filling material in hollow-tile slabs. It is preferred in hollow-tile slabs because it is light and fireproof and ensures thermal insulation.

	PRODUCT DIMENSIONS (mm)	
HEIGHT	200   225   250   275   300	
WIDTH	400	
LENGTH	600	
PRODUCT CLASSES	G2/350 - G2/400	

Please ask for Quality Certificates & User Manuals!

#### LINTEL



NESSA NAVA AAC Lintels are used to span the openings above the doors and windows. Jambs are also used at door and window corners. AAC lintels are preferred over reinforced concrete lintels as they provide thermal insulation

	PRODUCT DIMENSIONS (mm)
HEIGHT	200   225   250   275   300
WIDTH	400
LENGTH	600
PRODUCT CLASSES	G2/350 - G2/400

Please ask for Quality Certificates & User Manuals!

### PALLET TABLE FOR 40"HC CONTAINER

Block Dimensions	(cm)	SHAPE	PCS	m²	m³
60 * 25 *	5	PRECISION	160	24,00	1,200
60 * 25 *	7,5	PRECISION	108	16,20	1,215
60 * 25 *	8	PRECISION	104	15,60	1,248
60 * 25 *	8,5	PRECISION	104	15,60	1,326
60 * 25 *	10	PRECISION PROFILE	88	13,20	1,320
60 * 25 *	12	PRECISION	72	10,80	1,296
60 * 25 *	12,5	PRECISION PROFILE	72	10,80	1,350
60 * 25 *	15	PRECISION PROFILE	56	8,40	1,260
60 * 25 *	17,5	PRECISION PROFILE	48	7,20	1,260
60 * 25 *	19	PRECISION PROFILE	40	6,00	1,140
60 * 25 *	20	PRECISION PROFILE	40	6,00	1,200
60 * 25 *	25	PRECISION PROFILE	32	4,80	1,200
60 * 25 *	30	PRECISION PROFILE	24	3,60	1,080
60 * 25 *	32,5	PRECISION	24	3,60	1,170
60 * 25 *	35	PRECISION	24	3,60	1,260
60 * 25 *	36,5	PRECISION	24	3,60	1,314
60 * 25 *	37,5	PRECISION	24	3,60	1,35
60 * 25 *	40	PRECISION	16	2,40	0,96

### PALLET TABLE FOR TRUCK & VESSEL

BLOCK DIMENSIONS (cm)		PCS	m³	m²	
	7,5	96	1,080	14,40	
	10	72	1,080	10,80	
	12,5	60	1,125	9,00	
60	60 25	15	48	1,080	7,20
60		17,5	42	1,103	6,30
		20	36	1,080	5,40
	25	30	1,125	4,50	
	30	24	1,080	3,60	

Please ask for Quality Certificates & User Manuals!





#### **BUILDING MATERIALS**

#### **NESSA NAVA A.Ş**

Telsizler Mah. Bogazkale Sk. Nef 163 , Kagithane/Istanbul,TR

E-mail | info@nessanava.com

Phone | +90 533 582 69 59

Web | www.nessanava.com

